



(

MVR® Mount

The MVR® Mount is especially designed for MediCap® MVR® Medical Video Recorders. The recorder can be assembled directly on your cart to offer maximum flexibility: vertically, horizontally, left or right.



Flexibility

Space-saving design allows for maximum cart usage.

Secure and Easy Assembly

Mounting kit comes with everything for fast, secure mounting.

Cable Management

Benefit from extra space for the cable arrangement.

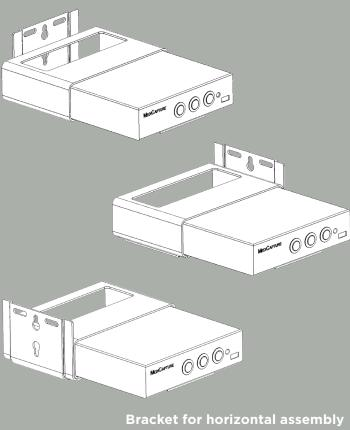
Medical Imaging Made Easy™

Examples of mounting



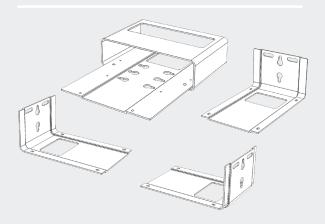
Direct assembly to a column

Use your existing space by assembling your MVR® recorder vertically inside or outside a column.



The additional bracket offers even more flexibility. Assemble your MVR® Recorder in any suitable position.

MVR® Mount Specs²



Easy Assembly

Use the relocatable nut stones of your video cart or any other fixation to assemble the MVR Mount like your cart accessories.

Order number MNT0001MVR

Aluminium Material

Powder coated, RAL 9016

(white)

Mechanical Main mount:

Size (I x w x h): 215 x 168 x 48mm

/ 8.46 x 6.61 x 1.89" Retaining bracket:

Size (I x w x h): 165,9 x 110 x 77mm

/ 6.53 x 4.33 x 3.03"

Weight: 0,7kg / 1.54lb

Certifications RoHS

MediCap® MVR® Mount Kit Contents

(pre-assembled),

Mount retaining bracket incl. screws, M4 nut stones for 8mm rails, M4 screws, M6 screws, Screwdriver, Alan

key, Installation Guide.

² Subject to change.



MediCapture, Inc. -**North America**

2250 Hickory Road, Suite 200 Plymouth Meeting, PA 19462, USA






MediCapture Europe B.V.

Kraanpoort 10 6041 EG Roermond The Netherlands



+31 475 214 305



MediCapture APAC Inc.

3FL-6, No. 432, Section 1, Keelung Road, Xinyi District 110, Taipei City, Taiwan, Republic Of China



() +886- 2- 2345- 3668



www.medicapture.com
sales.asiapacific@medicapture.com

© 2017 MediCapture, Inc. MVRMOUNT-DS01-EN-170131-MC

Medical Imaging Made Easy™

¹ More examples on www.medicapture.com